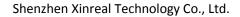
NF400W Rainproof





FEATURES

- •100% full load burn-in test
- •Universal AC input
- Small size and high efficiency
- •Conform to EMC EN5502 GB9254
- •Built-in EMI filter with tiny ripple
- •Comply with the safety standards UL60950 GB4943 EN60850
- Protection: short circuit/over Voltage/over/load temperature

MODEL		12V 400W	24V 400W
OUTPUT	DC VOLTAGE	12V	24V
	RATED CURRENT	33.3A	16.6A
	CURRENT RANGE	0~33.3A	0~16.6A
	RATED POWER	400W	400W
	RIPPLE& NOISE (MAX.)	150mVp-p	150mVp-p
	VOLTAGE TOLERANCE	±1%	±1%
	SETUP , RISE TIME	1000ms, 50ms/230VAC 1000ms,50ms/115VAC at full load	
	HOLD UP TIME(Typ.)	20ms/230VAC 16ms/115VAC at full load	
INPUT	VOLTAGE RANGE	85~132VAC/170~264VAC	
	FREQUENCY RANGE	47~63Hz	
	POWER FACTOR(Typ.)	PF>0.6/220VAC	
	EFFICIENCY(Typ.)	85%	86%
	AC CURRENT(Typ.)	7A/115VAC 4A/230VAC	
	INRUSH CURRENT(Typ.)	40A/115VAC 60A/230VAC	
	SHORT CIRCUIT	protection type: recovers automatically after fault condition is removed	
PROTECTION	OVER LOAD	105~135% hiccup mode , auto-recovery	
	DC ADJ. RANGE	115%~135% Cut off the output , auto-recovery	
	WORKING TEMP	-20°C∼ +60°C	
ENVIRONMENT	WORKING HUMIDITY	20%~90%RH	
	STORAGE TEMP , HUMIDITY	-40°C~+85°C,10%~90%RH	
SAFETY&EMC	SAFETY STANDARDS	CE,ROHS	
	WITHSTAND VOLTAGE	I/P-O/P:1.5KVAC I/P-FG:1.5KVAC O/P-FG:0.5KVAC	
	EMC TESTING STANDARD	EN55015:2006;EN61547:1995+A1:2000;EN61000-3-2:2006;	
		EN61000-3-3:1995+A2:2005;EN61347-1:2001;EN61347-2-13:2006	

Tel: 086 755 2306 0905


Fax: 086 755 2304 1269

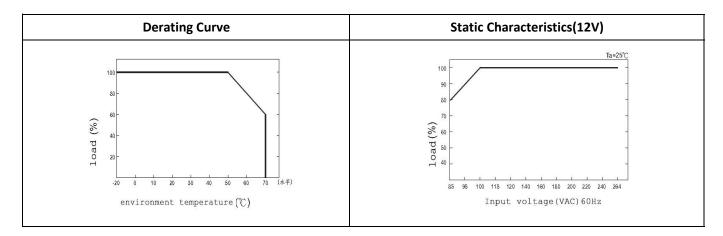
Add: 5th Floor, B3 Building, Huafeng Shiji Industrial park, Hangcheng Road, Xixiang, Bao'an district, Shenzhen P.R.C.



Mechanical Specification

·						
Terminal Assignment						
Pin No.	Assignment	Pin No.	Assignment			
1	AC/L	4.5	DC OUTPUT-V			
2	AC/N	6.7	DC OUTPUT+V			
3	⊨ FG					
Dimension: 22	0*110*50mm	Carton size: 430*278*227 mm				
Carton Quantity	: 36PCS/Carton	Weight: 0.75kg/PCS				





REMARKS:

1, The above mentioned data were measured at 230VAC input and 25°C.

- 2, Ripple & noise are measured at 20MHz of bandwidth by using a 12" twisted pair-wire terminated with a 0.1uf & 47uf parallel capacitor.
- 3, Cut the AC input before checking any mal-phenomenons.
- 4, Make sure the INPUT&OUPUT were in right situation before connected to power supply.
- 5, Be ware of high power pressure may caused by short circut when installing metal casing products.
- 6, Please contact us at info@xinrealpower.com for further solution if any unforeable problem happens.

Tel: 086 755 2306 0905

Fax: 086 755 2304 1269

Website: www.xinrealpower.com

Add: 5th Floor, B3 Building, Huafeng Shiji Industrial park, Hangcheng Road, Xixiang, Bao'an district, Shenzhen P.R.C.